PASSENGER'S SIDE COMPARTMENTS CONTAIN THE FOLLOWING:

COMPARTMENT P1 CONTAINS:
- (1) FLOOR MOUNTED TRAY

COMPARTMENT P2 CONTAINS:
- (1) STORAGE COMPARTMENT FOR RAMP
- (1) FLOOR MOUNTED TRAY
- (1) 42"DP ADJ SLIDE OUT TRAY
-
-

COMPARTMENT P3 CONTAINS:
- (1) 42"DP ADJ SLIDE OUT TRAY
- (1) FLOOR MOUNTED TRAY
- (1) 42"DP ADJ SLIDE OUT/TILT TRAY
-
-

COMPARTMENT P4 CONTAINS:
- (1) 42"DP ADJ SLIDE OUT TRAY
- (1) FLOOR MOUNTED TRAY
- (1) 42"DP ADJ SLIDE OUT/TILT TRAY
-

COMPARTMENT P5 CONTAINS:
- (1) ADJ SHELF
-
-
-

COMPARTMENT P6 CONTAINS:
- (1) 42"DP ADJ SLIDE OUT/TILT TRAY
-
-
-
-

COMPARTMENT P7 CONTAINS:
- (3) 80X 2-WAY ADJ SLIDE OUT TOOLBOARDS
- (1) ELECTRIC CORD REEL W/200' OF 10/4 YELLOW CORD
- (1) 50A, 250V RECEPTACLE
-
-
-
-

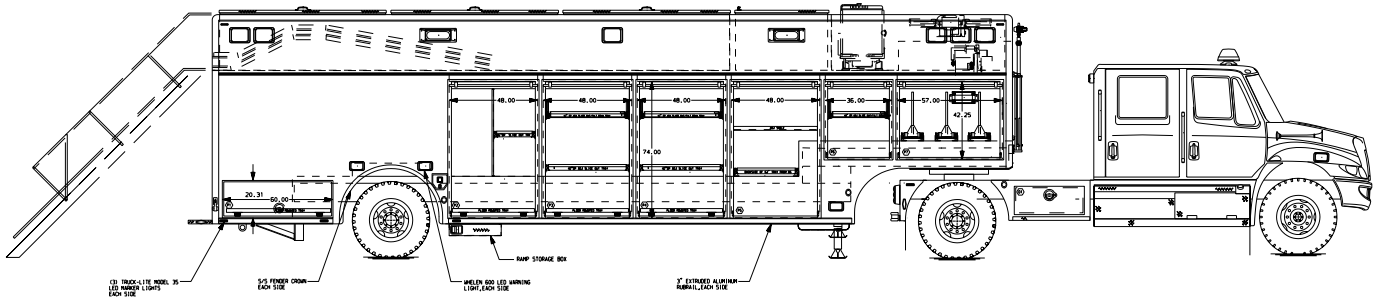

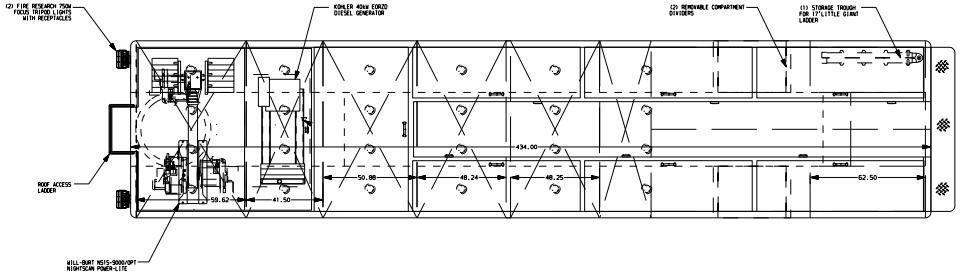

REAR COMPARTMENT CONTAINS THE FOLLOWING:

COMPARTMENT R1 CONTAINS:
- (1) STATIONARY COMPARTMENT DIVIDER
- (2) ADJUSTABLE SHELVES
  - (24) 4"x4"x12" BOARDS

COMPARTMENT R2 CONTAINS:
- (2) ADJUSTABLE SHELVES
- SHELVES TO HOLD:
  - (18) 2"x4"x12" BOARDS
  - (18) 2"x6"x12" BOARDS
  - (18) 2"x8"x12" BOARDS
  - (18) 2"x10"x12" BOARDS

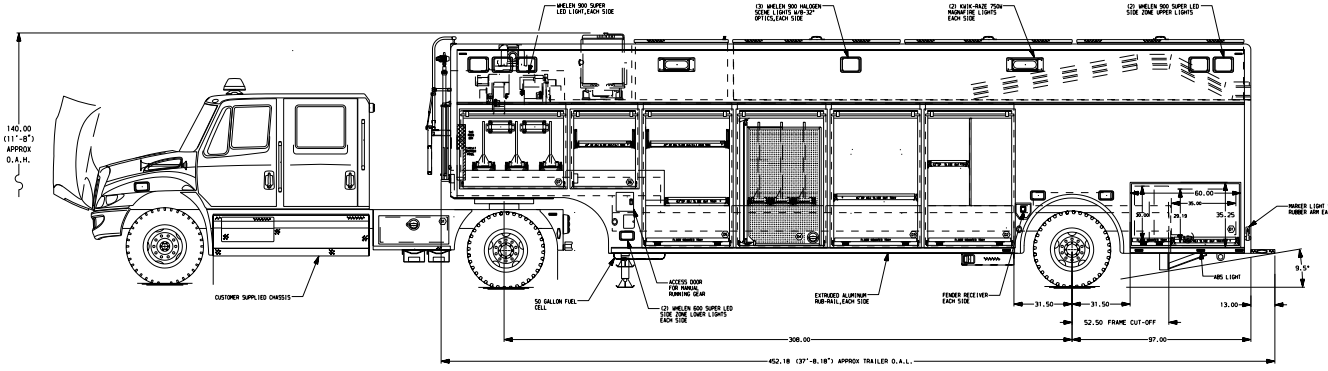

DRIVER'S SIDE COMPARTMENTS CONTAIN THE FOLLOWING:

COMPARTMENT D1 CONTAINS:
- (1) 42"DP ADJ SLIDE OUT TRAY
- (1) FLOOR MOUNTED TRAY

COMPARTMENT D2 CONTAINS:
- (1) 42"DP ADJ SLIDE OUT TRAY
- (1) FLOOR MOUNTED TRAY
- (1) VERTICAL COMPARTMENT DIVIDER

COMPARTMENT D3 CONTAINS:
- (1) 42"DP ADJ SLIDE OUT TRAY
- (1) FLOOR MOUNTED TRAY
-

COMPARTMENT D4 CONTAINS:
- (3) 42"DP SLIDE OUT TOOLBOARDS
- (1) SWING OUT TOOLBOARD
-

COMPARTMENT D5 CONTAINS:
- (1) 62"DP ADJ SLIDE OUT TRAY
- (1) FLOOR MOUNTED TRAY
- (1) 42"DP ADJ SLIDE OUT/TILT TRAY
-

COMPARTMENT D6 CONTAINS:
- (1) 42"DP ADJ SLIDE OUT/TILT TRAY
- (1) AIR OUTLET
-

COMPARTMENT D7 CONTAINS:
- (3) 80"X 24"DP ADJ SLIDE OUT TOOLBOARDS
- (1) ELECTRIC CORD REEL W/100' OF 5/5 CORD
- (1) ELECTRIC CORD REEL W/200' OF 10/4 YELLOW CORD
- (1) CIRCUIT BREAKER PANEL
- (1) SWR FEED BOX
- (1) 50A, 250V RECEPTACLE
- (1) COMPRESSOR CONTROL PANEL

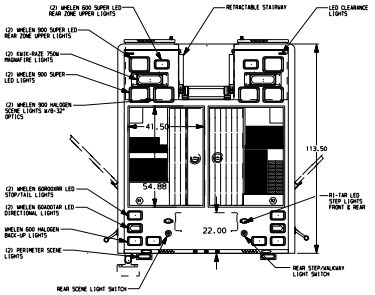

NOTE

DIMENSIONS SHOWN ARE APPROXIMATE AND ARE SUBJECT TO MINOR DEVIATIONS AS MAY OCCUR OR BE NECESSARY IN CONSTRUCTION.
MINOR DETAILS NOT SHOWN.

NOTES:
1. (2) LED STEP LIGHTS WITH SWITCH LOCATED ON THE FRONT OF BODY
2. 30A SHORELINE INLETS LOCATED ON D.S. AND P.S. FRONT OF BODY
3. 200 CFM COMPRESSOR LOCATED BETWEEN THE FRAME ON THE CUSTOMER SUPPLIED TRACTOR
4. 5/5 GRIP PANGUARD ON ALL BODY ROLL-UP DOORS
5. ALL TRAILER DOORS TO BE ELECTRONICALLY AND MANUALLY LOCKED
6. ALL COMPARTMENTS TO BE LIGHTED
7. KWIKSILVER SUPER BRIGHT LIGHT STRIPS IN ALL COMPARTMENTS
8. ALL COMPRESSOR COMPONENTS MOUNTED TO TRACTOR
9. KOSHKINE PUMP PLUS IN CHASSIS

CUSTOMER APPROVAL

APPROVED BY: _____

DATE: _____

Pierce MANUFACTURING INC.

REV	DATE	BY	CH		
7	29OCT08	DHE	TEO	CHASSIS DATA	
6	16SEP08	EWI	BJB	MAKE	
5	04JUN08	EWI	TEO	–	
4	28MAY08	DHE	TEO	MODEL	
				–	

TITLE: RESCUE TRAILER NON-WALKIN

FOR: TUALATIN VALLEY FIRE & RESCUE, TUALATIN VALLEY, OR

DWG NO.: 20935AD

JOB NO.	20935
SCALE	1:32
DATE	
DRAWN BY	DHE 23APR08
CHECKED BY	TEO 26MAY08
SHEET SIZE	D
SHEET NO.	1 of 1

View File Created 29-OCT-2008 13:18:05